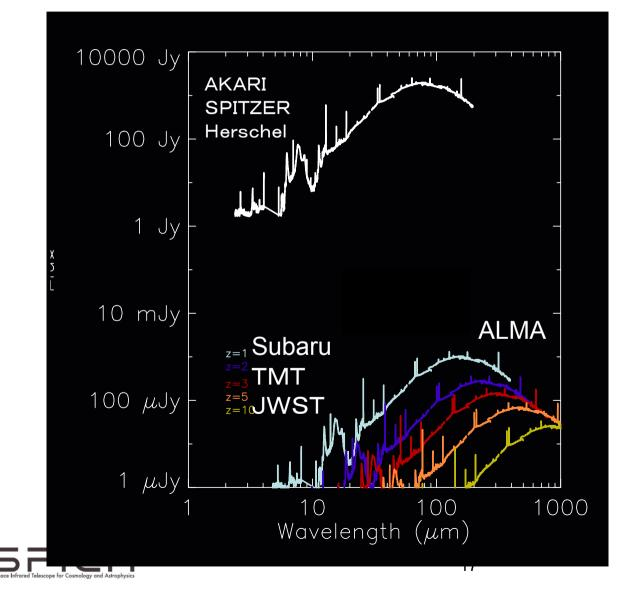
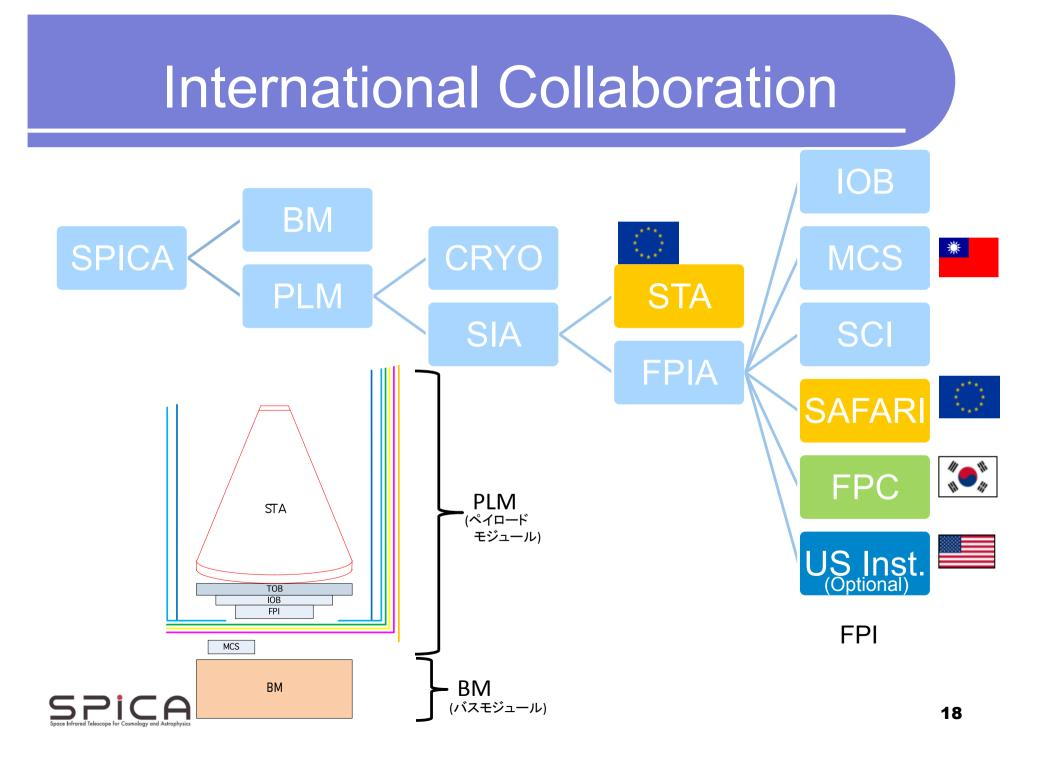
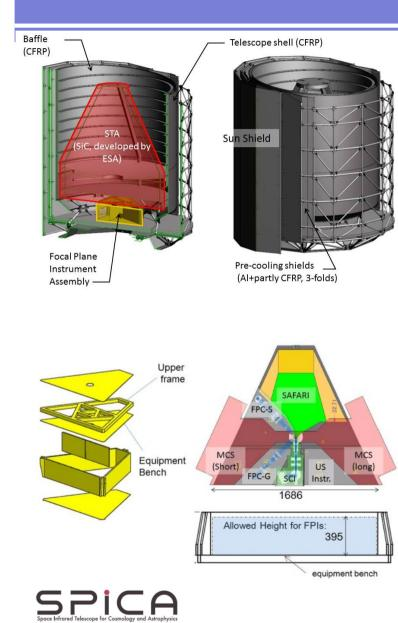
### Synergy with (future) Large Facilities – Unveiling Cosmic Histrory



- Subaru, TMT: unobscured starformation, BH evolution
- 2. ALMA: veryhigh-z universe, ISM
- 3. SPICA will unveil the entire SED, critical to resolve the history of Universe



### **SPICA Focal Plane Instruments**



SAFARI

- Far-infrared imaging spectrometer
- P.I. SRON (Netherlands) with SAFARI Consortium
- MCS
  - Mid-infrared camera & spectrometer
  - P.I. JAXA, Universities, and ASIAA (Taiwan)
- SCI
  - SPICA coronagraphic instrument
  - P.I. JAXA with Nagoya Univ.
  - FPC
    - Near-infrared camera and spectrometer
    - P.I. KASI (Korea)
- US Instrument (Optional)
  - Far-infrared, sub-mm spectrometer
  - P.I. TBD (NASA funded)

## MCS & SAFARI

Name	Mid-IR Camera and Spectrometer (MCS)		SPICA Far-IR Instrument (SAFARI)		
Imaging					
Channel	WFC-S	WFC-L	SW	MW	LW
Wavelengths (µm)	5 - 25	20 - 38	34–60	60-110	110-210
Field-of-Views	5' x 5'	5' x 5'	2' <b>x</b> 2'		
Array format	2k x 2k	1k x 1k	43 x 43	34 x 34	18 x18
Sensitivity for	0.13-3.5 μJy	5-8 µJy	<20μJy (5σ, 1hour)		
point source (*)	(50, 1hour)	(50, 1hour)			
Spectroscopy					
Channel	MRS-S	MRS-L	Same as Imaging mode ( i.e. imaging Fourier Spectrometer)		
Wavelengths (µm)	12.2 - 23.0	23.0 - 37.5			
Field-of-view	12" <b>x</b> 6"	12" <b>x</b> 7".5			
Spectral	1900-3000	1100-1500	150 (SED mode) , 2000@100μm		
resolution					
Sensitivity	~300µJy	~1mJy	a few x 10 <sup>-19</sup> W/m <sup>2</sup>		
for point source	(in 50, 1 hour	(in 5 $\sigma$ , 1 hour	(in 50, 1 hour for spectral lines)		
_	for continuum)	for continuum)			

JAXA PI (Tokyo Univ, ASIAA)

Sprica Infrared Telescope for Cosmology and Astrophysic

SRON PI (SAFARI Consortium)

#### Programmatic progress at JAXA

- 2008: Official start of SPICA Preproject
- 2008: MDR (Mission Definition Review)
- 2010: SRR (System Requirement Review)

#### • 2012-13: Risk Mitigation Phase

- roughly equivalent to Phase B1
- The risk mitigation activities, which were formerly planned to be the part of the Phase B after the approval of the project, are now to be performed prior to formal approval of the project.
- Following successful risk mitigation phase activity, SDR (System Definition Review) and Phase-up review are expected in FY2013.



# **Risk Mitigation Phase: Steps**

- In order to mitigate risks efficiently, activities will be taken in the following two phases:
  - Phase #1 (RMP1)
    - Mainly desk works (studies, analysis)
    - Issues requiring the technical demonstration, its details will be investigated
  - Phase #2 (RMP2)
    - Detailed risk mitigation activities, including the technical demonstration (BBM development & test)
    - An Industry which is responsible for the technical demonstration will be selected by an appropriate manner.
- During the entire Risk-Mitigation phases, the pre-project team will work together with the SE office, Project Office of JAXA.
- JAXA, ESA, and SAFARI team are requested to continue to work closely together to carry out the risk mitigation plan.

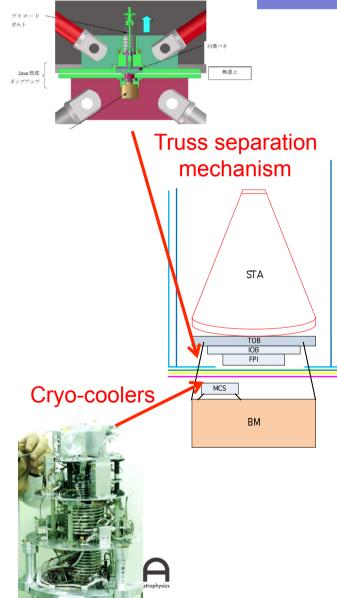


# RMP#1 Activities Overview

- In the risk mitigation phase, we focus on risks which could affect the success of the mission.
- The SPICA preprojet team identified the following four items as the major risks. This identification is consistent with that of the independent review team.
  - 1. PLM thermal requirements sometimes contradict with mechanical requirements, and coordinated design between thermal and structural requirements are required.
  - 2. **Pointing control** requirements of SPICA is very stringent, especially under the influence of the mechanical cryocoolers jitter.
  - 3. SAFARI is very sensitive to **EMI**.
  - 4. Focal plane instruments have unpredicted aspects, which could be the risks of the project.



### Highlights of RMP#2 Activities



- Approved on 12 Dec. 2012
- PLM Thermal & Mechanical Issues
  - End-to-end consistent thermal design
  - Breadboarding of Main Truss Separation Mechanism
  - Components: Heat switch & coolers

#### Pointing

- Compatibility with FPI Requirements
- Breadboarding of Vibration Isolation mechanism
- Breadboarding Active control mechanism

#### EMC

- Compatibility with FPI requirements
  - Antenna, DC-DC Conv., Cryocoolers, etc.

#### FPI

- Consistent design of cryoharness
- Optimization of FPI configuration
- Active Participation of ESA and SAFARI to RMP#2 is essential for the success of RMP#2.

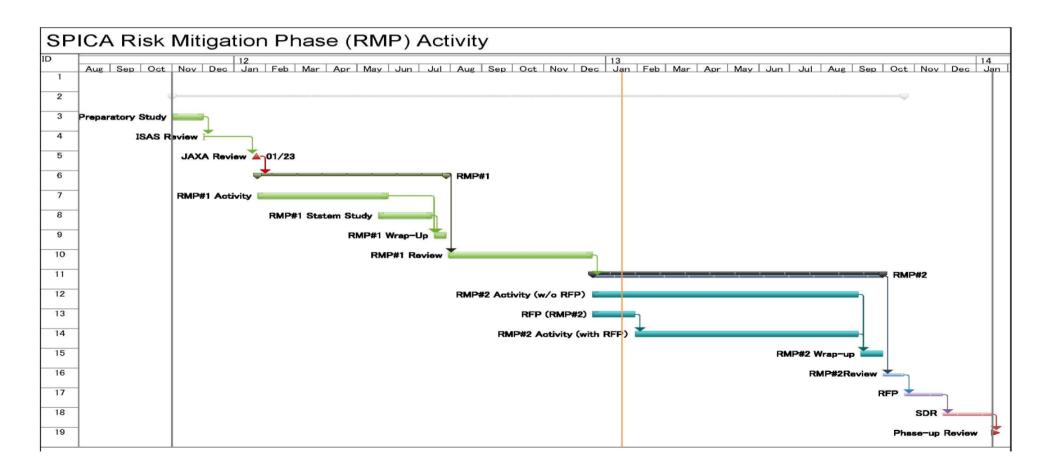
## **SPICA** Promotion Team Activity

- SPICA Promotion team was established at JAXA/HQ to discuss the following issues.
  - How programmatic promotion of the SPICA preproject can be done
  - How the SPICA team can be reinforced
  - How the international discussion scheme on SPICA can be reinforced.
  - Members consist of not only from ISAS but also from JAXA HQ
- At the beginning of RMP#2, the final report was released with the following statement:
  - Additional member(s) should be added to the SPICA team to work on the programmatic issues of the SPICA preproject



## Short-term Schedule

The whole RMP#2 activity is now expected to end by September, 2013. RMP#2 results review (technical review, Oct., 2013) Phase-up Review (management review, Jan. 2014)





International SPICA Team





18th-21st June 2013 The University of Tokyo, Japan http://www.ir.isas.jaxa.jp/SPICA/spica2013/

Drama of Galaxy Formation and Evolution

Transmigration of Matter in the Interstellar Space

Planet Formation and Detection/Characterization of Exoplanets

SPICA conference 2013

Science Organizing Committee Lee Armus (SSC, USA) Edwin Bergin (UMichigan, USA) Keigo Enya (ISAS/JAXA, Japan) Paul Ho (ASIAA, Taiwan)

